

december 2020 Perception of judges, prosecutors and lawyers on justice reform and fight against corruption







This document is funded by a grant offered by the State Department of the United States of America. The opinions, findings and conclusions expressed herein belong to the Legal Resources Centre from Moldova and do not necessarily reflect the position of the State Department of the United States.



SURVEY

Perception of judges, prosecutors and lawyers on justice reform and fight against corruption

Chișinău, 2020

Contents

Summary	7
Methodology 1	13
The Results of the Survey 1	15
Block I: The Organization and legal framework of the judiciary 1	17
Block II: Legal amendments to Improve the Administration of Justice 2	25
Block III: The Independence and Quality of Justice	35
Block IV: The Self-administration of the judiciary 4	41
Block V: Gender Equality 5	59
Block VI: The Perception of Corruption in the Justice Sector	53
Respondents' profiles	71

Summary

The survey concerning the perception of judges, prosecutors and lawyers on justice reform and fight against corruption was conducted between October and December 2020. The document sough to find out the opinion of judges, prosecutors, and lawyers about the functioning of justice, the initiatives to reform it, and the fight against corruption. The survey was commissioned from the Center of Sociological Investigations and Marketing CBS-RESEARCH by the Legal Resources Centre from Moldova (LRCM).

Judges, prosecutors, and lawyers were asked about legislative initiatives aimed at improving justice administration; the independence of judges and prosecutors; the quality of justice; the self-governance of judges, prosecutors, and lawyers; the reform of the prosecution system; and the phenomenon of corruption in the country and in the justice sector. The questions also concerned the gender dimension in the judiciary, the prosecution system, and the bar.

The questionnaires were meant to identify areas of intervention at the level of legislation, public policy, and law enforcement practices. Answers to the main questions were compared with those offered in a similar survey conducted in 2015¹ and with the results of a survey conducted exclusively among lawyers in 2018².

During the 2020 survey, 562 respondents filled the questionnaires, which represents 19% of all judges, prosecutors, and lawyers effectively working in the Republic of Moldova³. The questionnaires were filled out by 149 (37%) judges, 212 (39%) prosecutors, and 201 (10%) lawyers.

The survey was conducted through self-administrated questionnaires, ensuring the confidentiality of the responses.

Block 1. The Organization of the Judiciary

67% of respondent judges, 54% of respondent prosecutors, and 46% of respondent lawyers consider that the justice reform launched in 2011 had a positive impact on the judiciary. In 2015, this opinion was shared by 75% of respondent judges, 50% of respondent prosecutors, and 42% of respondent lawyers. This confirms that the perception of the impact

¹ LRCM, Survey, Perception of judges, prosecutors and lawyers on justice reform and fight against corruption, 2015, available at <u>https://crjm.org/wp-content/uploads/2016/01/CRJM_2016_</u> <u>SurveyJustice-ENG-1.pdf.</u>

² LRCM, Survey, Lawyers' perception regarding the independence, efficiency and accountability of the justice sector in the Republic of Moldova, 2018, available at <u>http://crjm.org/wp-content/</u> uploads/2019/04/Sondaj-2018_ENG-web.pdf.

³ According to the official statistics as of the end of 2019, Moldova had 398 judges, 538 prosecutors, and 1,963 lawyers who effectively practiced their profession.

of the justice reform has not changed significantly over the past years. Approximately two thirds of judges, more than half of prosecutors, and almost half of lawyers consider that the reforms launched in 2011 have had a positive impact on the judiciary.

84% of judges, 64% of prosecutors, and 70% of lawyers support the specialization of judges introduced by the Superior Council of Magistracy (SCM) between 2016 and 2020. If the specialization of judges would be implemented in all courts, 46% of judges, 38% of prosecutors, and 38% of lawyers would support the establishment of specialized panels instead of specialized courts. Asked about the recently announced initiative to set up anticorruption courts, 75% of judges, 65% of prosecutors, and 61% of lawyers don't support this initiative.

Block 2. Legal Amendments to Improve the Administration of Justice

89% of judges, 62% of prosecutors, and only 32% of lawyers agree that, in the Republic of Moldova, law is applied equally to all litigants, regardless of their social or financial status or hold office.

Asked whether in the present, the quality of justice is better than five years ago, 83% of judges, 59% of prosecutors, and only 35% of lawyers answered affirmatively. In 2015, 82% of judges, 46% of prosecutors, and 37% of lawyers were of the same opinion. These answers confirm that legal professionals' perceptions on these subjects have not changed significantly and lawyers are much more pessimistic about the improvement of the quality of justice.

Asked whether the current remuneration for judges is sufficient to ensure their independence and impartiality, 40% of judges, 52% of prosecutors, and 58% of lawyers answered affirmatively. Asked whether the current remuneration for prosecutors is sufficient to ensure their independence and impartiality, 48% of judges, 40% of prosecutors, and 60% of lawyers answered affirmatively.

In 2012, judges were excluded from the obligation to provide mandatory reasoning in their judgments in civil cases. Asked whether they agree with this measure, more than 86% of judges and more than 51% of lawyers answered affirmatively. As for the mandatory judicial mediation in civil cases—introduced a few years later—more than 62% of judges and more than 63% of lawyers disagreed that it had improved the efficiency of the examination of civil cases.

On 1 April 2019, the Administrative Code came into force. 55% of judges consider that this legislative act has lent more predictability to the judicial practice in contentious administrative court. Only 37% of lawyers share the same opinion. 62% of judges and 42% of lawyers consider that this law ensures a better observance of human rights. 59% of judges and only 37% of lawyers consider that the Administrative Code ensures a faster examination of cases. 33% of judges consider that the appeal and recourse procedures are regulated vaguely. This opinion is also shared by 57% of lawyers. These data confirm that judges and lawyers have divided opinions on the Administrative Code.

In 2019, it was proposed to decrease the number of judges at the Supreme Court of Justice (SCJ) and to transform it into a genuine court of cassation. 30% of judges, 49% of prosecutors, and 41% of lawyers support it. 46% of judges and only 18% of prosecutors and

28% of lawyers do not support this reform. In 2015, 11% of judges, 31% of prosecutors, and 55% of lawyers supported this statement. The number of judges who support the reform of the SCJ has tripled from 2015, and that of prosecutors with the same views has increased by one third. Still, one in four judges and one in three prosecutors remain neutral about this initiative. These data confirm that, should this initiative be promoted, it will not meet significant resistance from judges.

Asked whether they agree that the SCJ's practice is uniform, 32% of judges, 31% of prosecutors, and 23% of lawyers answered affirmatively. 46% of judges, 40% of prosecutors, and 58% of lawyers consider that the SCJ's practice is not uniform. In 2015, 62% of judges, 47% of prosecutors, and 35% of lawyers agreed that the SCJ's practice was uniform. These data confirm that the number of specialists who consider that the SCJ's practice is uniform has halved over the past five years. This could be indicative that the consistency of the SCJ's practice has decreased.

The survey contained questions about random assignment of cases in courts and prosecution offices. More than 86% of judges, 71% of prosecutors, and almost 60% of lawyers consider that the assignment of cases in courts is randomized and free from manipulation. Asked about the random assignment of cases at prosecution offices, 61% of prosecutors agreed that it was performed impartially.

In 2019, it was proposed to introduce the external evaluation of judges' and prosecutors' professionalism and integrity by an independent commission. Only 21% of judges and 25% of prosecutors support this initiative. 54% of judges and prosecutors do not support it. Instead, 64% of lawyers support the external evaluation, and only 18% do not support it. These figures confirm that only a quarter from each of the prosecutors and the judges group support the external evaluation. Still, one quarter of judges and one fifth of prosecutors are neutral about this reform.

Block 3. The Independence and Quality of Justice

Asked whether they agree that judges are independent in 2020, 83% of judges and only 22% of lawyers answered affirmatively. This confirms that judges and lawyers have considerably divergent opinions about the independence of judges. Asked whether they are independent in 2020, 60% of prosecutors answered affirmatively, and 39%, negatively.

Asked whether they agree that judges take decisions without outside influences, 83% of judges and 61% of prosecutors answered affirmatively. Only 25% of lawyers share the same opinion. Asked the same question about prosecutors, only 49% of judges and 24% of lawyers answered affirmatively. Instead, the share of prosecutors who answered affirmatively was 75%. These figures suggest lawyers' clear distrust that judges and prosecutors are genuinely independent and judges' moderate confidence that prosecutors are independent.

The respondents who disagree that judges' decisions are fair and free from outside influences consider that judges' decisions are most often influenced by politicians and least often, by police officers. 48% of judges stated that they were influenced by prosecutors. This opinion was also shared by 78% of lawyers. More than 60% of prosecutors and lawyers consider that judges are also influenced by other judges and by the SCM.

Asked whether they are convinced that judges would adopt a legal judgment if they or a relative of theirs got in court, 85% of judges, 72% of prosecutors, and only 46% of lawyers answered affirmatively. Asked whether they are convinced that prosecutors would take a legal decision about them or their relatives, 79% of prosecutors and only 60% of judges and 33% of lawyers answered affirmatively. These figures confirm that a significant share of prosecutors (28%) is not convinced of the fairness of court decisions and many judges (40%) are not convinced of the fairness of prosecutors' decisions. More than 65% of lawyers are convinced of the fairness of neither judges' nor prosecutors' decisions.

Confidence in justice in 2020 remains at the same low level as back in 2011, when the justice reform started. 80% of judges, 74% of prosecutors, and 59% of lawyers consider that the low confidence in justice has connection with the other two branches of power (legislative and executive). 72% of judges, 73% of prosecutors, and 68% of lawyers consider that the low confidence in justice is caused by politicians' attacks on justice. 40% of judges consider that some of their colleagues take decisions from political motives, which undermines confidence in the entire system. This opinion was also shared by 68% of prosecutors and 80% of lawyers.

Asked whether the European Convention on Human Rights (ECHR) is respected in the justice system of the Republic of Moldova, only 67% of judges, 70% of prosecutors, and 33% of lawyers answered affirmatively. Judges consider that this is because the law must be changed (65%)—an opinion which is also shared by 68% of prosecutors and by only 45% of lawyers. The opinion proposing another cause—that lawyers do not invoke the Convention's standards convincingly—was shared by 57% of judges, 51% of prosecutors, and only 31% of lawyers. 50% of judges, 68% of prosecutors, and 45% of lawyers considered that this was due to the difficulty of changing established practices. Judges' and prosecutors' insufficient knowledge of the Convention was supported as a cause by more than 40% of judges, more than 50% of prosecutors, and more than 55% of lawyers.

Block 4. The Self-administration of Justice

Asked whether they agree that the admission to the National Institute of Justice (NIJ) is meritocratic, only 53% of judges, 44% of prosecutors, and 28% of lawyers answered affirmatively. As for the graduation marks/qualification examination at the NIJ, only 56% of judges, 47% of prosecutors, and 28% of lawyers agreed that they were meritocratic.

That the initial training offered by the NIJ meets the real needs of aspiring judges and prosecutors was confirmed by 71% of judges and 68% of prosecutors. The same statement about the in-service training offered by the NIJ was confirmed by 75% of judges and 68% of prosecutors.

Answering about the quality of the work carried out by the Prosecutor General's Office, 68% of prosecutors stated that the current powers of the Prosecutor General's Office were adequate, 62% stated that the current performance of this entity contributed to the independence of the prosecution system, 58% stated that the work of this entity did not undermine the independence of prosecutors, 53% stated that inquiries from this entity (including about the generalization of practice) were not excessive and were justified, 58% stated that its practice was clear and predictable, and 78% stated that the prosecutor general's instructions were well substantiated and suggested right solutions.

As for the *SCM* and the SCP activity, 60% of judges and, respectively, 76% of prosecutors consider that it is transparent. Only 46% of judges consider that SCM's decisions are well reasoned. 77% of prosecutors consider that SCP's decisions are well reasoned. Only 30% of judges and 47% of prosecutors consider that the SCM and, respectively, the SCP ensure the independence of judges/prosecutors. In 2015, 71% of judges and 70% of prosecutors considered that the SCM/SCP were transparent, and 68% of judges and only 22% of prosecutors considered that the SCM's/SCP's decisions were well reasoned and clear.

Asked about the organization of General Assembly of Judges, 62% of judges confirmed that it was efficient and transparent. More than 76% of prosecutors confirmed the same about the organization of the General Assembly of Prosecutors.

Asked about the appointment procedure for judges, 68% of judges stated that it was based on merits. Nevertheless, less than half (48%) of judges stated that the promotion of judges was based on merits. 71% of prosecutors stated that the appointment procedure of prosecutors was based on merits, and 57%, that the promotion of prosecutors was based on merits.

As for the disciplinary liability system for judges, only 31% of judges and 14% of lawyers wrote that it was adequate. Most of judges' dissatisfaction concerned the participation of complainants in disciplinary proceedings, the large number of disciplinary violations, and their excessively broad definitions. Lawyers were dissatisfied with the superficiality of the work of the Judicial Inspection, the complexity of the admissibility phase, and the broad definition of disciplinary violations. Only 26% of prosecutors agreed that the disciplinary liability system *for prosecutors* was appropriate, citing the same reasons as judges.

56% of lawyers agreed that the Council of Lawyers' Union of Moldova has been transparent over the past four years. 76% of lawyers agreed that the Commission for Lawyers' Ethics and Discipline has passed fair decisions over the past four years. However, only 43% of lawyers wrote the same thing about the Licensing Commission of the Moldovan Union of Lawyers. More than 82% of lawyers stated that the training organized by the Lawyers Union had great importance for them. The survey also addressed the lawyers' preferred training topics.

Block 5. Gender Equality

55% of all respondents consider that the gender equality in the justice sector has improved over the past five years, and 53% consider that the gender equality in the prosecution system has improved as well. 38% of all respondents consider that gender equality remained at the same level both in the justice system and in the prosecution system. 68% of all respondents agree that the system for training, recruiting, and promoting judges ensures gender equality. 69% have the same opinion about the corresponding system for prosecutors, and 65%, about the corresponding system for lawyers.

Block 6. The Perception of Corruption in the Justice Sector

Asked about the level of corruption in the country, 12% of judges, 9% of prosecutors, and 6% of lawyers affirmed that the Republic of Moldova was free of corruption. 51% of judges, 43% of prosecutors, and 16% of lawyers considered that there was little corruption in the country. 28% of judges, 43% of prosecutors, and 74% of lawyers answered that Moldova had lots of corruption. 9% of judges and 4% from each of the prosecutors and the lawyers group could not answer this question.

Asked about the evolution of corruption in the justice sector since 2011 until the present, 20% of judges, 8% of prosecutors, and 8% of lawyers answered that there was not such a thing. 49% of judges, 46% of prosecutors, and 27% of lawyers considered that corruption had decreased. 22% of judges, 40% of prosecutors, and 61% of lawyers considered that, during this period, the corruption in the justice sector had not changed or had increased.

With reference to the presence of corruption in various institutions, judges have the following opinions: 47% consider that it is present in the police to a very great or great extent; 21%, that it is present in the justice system to a very great or great extent; 46%, that it is present in the prosecution system to a very great or great extent; and 35%, that it is present in the bar. Prosecutors' opinions about this subject are as follows: 61% consider that corruption is present in the police to a very great or great extent; 45% consider that it is present in the justice system to a very great or great extent; 28%, that it is present in the police system to a very great or great extent; 28%, that it is present in the bar. Lawyers have the following opinions about this subject: 86% consider that corruption is present in the prosecution system to a very great or great extent; and 52%, that it is present in the bar. Lawyers have the following opinions about this subject: 86% consider that corruption is present in the prosecution system to a very great or great extent; and only 31% consider that it is present in the bar to a very great or great extent. These figures confirm that, overall, legal professionals acknowledge the issue of corruption in the justice system but prefer to believe that it is more widely spread in other professions than in the one whose members they are.

Asked what courts are the most corrupt, respondents from all three professions indicated courts of appeal. Asked about the most corrupt prosecutor's office, representatives of the three professions indicated the Anticorruption Prosecutor's Office, followed by the Prosecutor's Office for Combating Organized Crime and Special Cases (PCCOCS). Choosing from among the self-governance bodies of the judiciary, judges and lawyers indicated the SCM, followed by the NIJ. Prosecutors placed firstly in this ranking the NIJ and then the Selection and the Career Board of Prosecutors. Respondents from all three professions consider that, when it comes to the bar, corruption is most widely spread at the Licensing Commission.

Asked about the causes of corruption, respondents from all three professions wrote that the main causes included failure to hold the corrupt liable, lack of transparency at management and self-governance bodies, shortcomings in the career advancement system, and small salaries.

Methodology

This research is based on a survey among the judges, prosecutors, and lawyers of the Republic of Moldova. The survey was based on a written questionnaire prepared by the LRCM and administered by the Center of Sociological Investigations and Marketing Research "CBS-Research" (hereinafter CBS-Research). The questionnaire contained questions about the work and careers of the members of the three professions and were filled out during the period of 9 November through 11 December 2020.

The survey method consisted in the filling out of questionnaire forms by respondents individually, with measures to ensure the utmost confidentiality of answers. The questionnaire forms for judges and prosecutors were put in A4 envelopes and left in every court/ prosecution office with the request to complete them and to return the completed forms in sealed envelopes. After that, the personnel of the CBS-Research collected the sealed envelopes. The questionnaire does not contain the respondents' identifying information.

The survey among judges

Based on the purpose of the study and the predefined methodological requirements, the survey was administered to be representative for the entire judiciary and had the following parameters:

- Method of recording: standardized self-administrated interviews at the respondents' place of work;
- Sample size: 149 respondents (37% of all judges);
- Sampling strategy: The research was conducted on a stratified random sample;
- Stratification criteria: all 20 courts of the country;
- Selection of courts: the sample included all offices of the courts except for those that have fewer than three judges;
- In every court, judges were selected randomly by applying the statistical step to lists with judges' names arranged in alphabetical order.
- Data collection period: November December 2020;
- To encourage sincere answers, the questionnaire did not contain data allowing the identification of respondents and the respondents received envelopes they could seal after putting the completed forms inside.

The survey among prosecutors

Based on the purpose of the study and the predefined methodological requirements, the survey was administered to be representative for all prosecutors and had the following parameters:

- Recording method: standardized interview answered individually in writing at the respondents' place of work;
- Sample size: 212 respondents (39% of all prosecutors);
- Sampling strategy: The research was conducted on a stratified random sample;
- Stratification criteria: 53 prosecution offices;
- The selection of offices: the sample included all prosecution offices;
- In every prosecution office, prosecutors were selected at random by applying the statistical step to lists with prosecutors' names arranged in alphabetical order.
- Data collection period: November December 2020;
- To encourage sincere answers, the questionnaire did not contain data allowing the identification of respondents and the respondents received envelopes they could seal after putting the completed forms inside.

The survey among lawyers

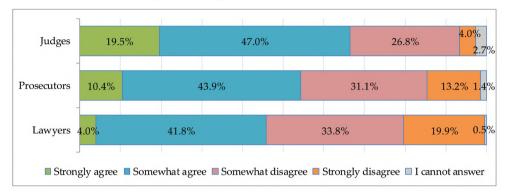
Based on the purpose of the study and the predefined methodological requirements, the survey was administered to be representative for all layers bar and had the following parameters:

- Recording method: standardized interviews by single-handed filling in at the respondents' place of work;
- Sample size: 201 respondents (10% of all lawyers);
- Sampling strategy: The research was conducted on a stratified random sample;
- Stratification criteria: proportional distribution of the sample among lawyers who are members of associated offices and those who are not members of associated offices. In addition, the sampling took into account proportionate distribution by territories.
- The selection of associated offices and non-associated lawyers: random selection;
- In associated offices, lawyers were selected randomly by applying the statistical step to lists with lawyers' names arranged in alphabetical order.
- Data collection period: November December 2020;
- To encourage sincere answers, the questionnaire did not contain data allowing the identification of respondents and the respondents received envelopes they could seal after putting the completed forms inside.

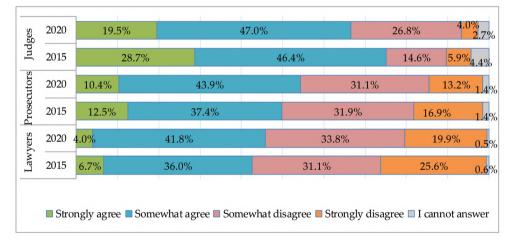


BLOCK I: Organization and Legal Framework of the Judiciary

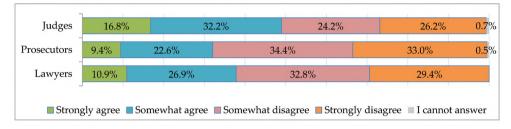
Q1. To what extent do you agree with the statement that the reform of the judiciary started in 2011 had a positive impact on the judiciary?



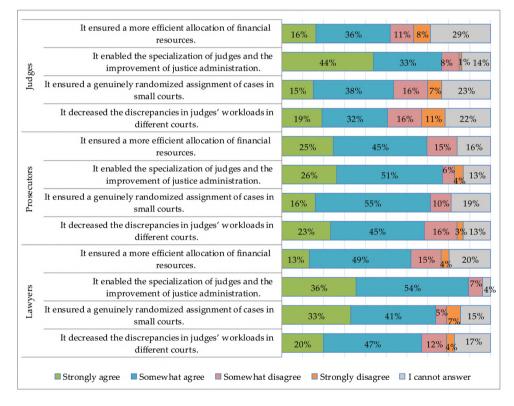
<u>Comparative graph in accordance with the year of the survey: To what extend do you agree with the statement that the reform of the judiciary started in 2011 had a positive impact for the judiciary?</u>



Q2. To what extent do you agree with the statement that the Law on the reorganization of courts (the merging of courts in 2017) had a positive impact on justice administration?



Q3. If your answer to the previous question (Q2) was "Strongly agree" or "Somewhat agree," please, explain why.



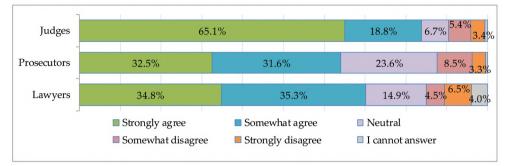
Note: This graph reflects the options provided by judges, prosecutors and lawyers which did not agree that the Law on reorganization of courts (merging of courts in 2017), had a positive impact on administration of justice.

Q4. If your answer to question Q2 above was "Somewhat disagree" or "Strongly disagree," please, mention whether you agree or disagree with the following statements.

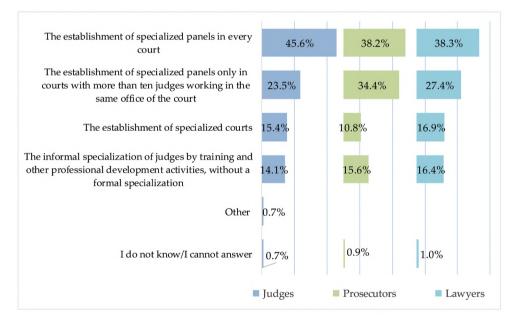
	It increased the expenditures of judges and other personnel who commute to offices of the courts		45%	20%	15% <mark>7</mark> %	6 13%
Judges	The law negatively affected court users (it increased the expenses and time required to start a trial)		65%		20%	5%7% 3%
Juc	The law was not conceived sufficiently well		53%	2	.9% 4 <mark>%</mark>	<mark>4%</mark> 9%
	The Law on reorganization of Courts was not put out for consultation with judges	4	43%	31%	5% <mark>4</mark> %	[°] 17%
	It increased the expenditures of judges and other personnel who commute to offices of the courts	-	43%	33%	9%	<mark>2</mark> % 13
Prosecutors	The law negatively affected court users (it increased the expenses and time required to start a trial)		69%		19%	6% <mark>1</mark> 9
Prose	The law was not conceived sufficiently well	4	12%	39%	89	% <mark>2</mark> %1(
	The Law on reorganization of Courts was not put out for consultation with judges	17%	479	%	14% ^{2%}	20%
	It increased the expenditures of judges and other personnel who commute to offices of the courts		43%	27%	13%	5 <mark>%</mark> 10%
Lawyers	The law negatively affected court users (it increased the expenses and time required to start a trial)		46%	26%	7% <mark>5%</mark>	17%
Law	The law was not conceived sufficiently well		56%	2	25% ^{6%}	<mark>6</mark> 2% 10
	The Law on reorganization of Courts was not put out for consultation with judges	20%	39%	6 14	1% <mark>6%</mark>	22%

Note: This graph reflects the options provided by judges, prosecutors and lawyers which agree that the Law on reorganization of courts (merging of courts in 2017), had a positive impact on administration of justice.

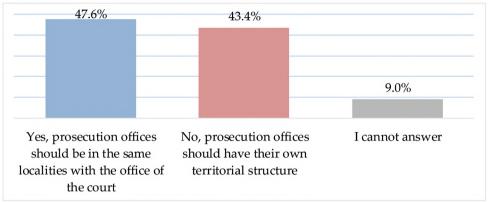
Q5. During the period 2016 – 2020, the Superior Council of the Magistracy (SCM) decided to get judges in a few courts specialized by establishing specialized judicial panels (for civil cases, insolvency cases, administrative cases, criminal cases, etc.). To what extent do you agree with this change?



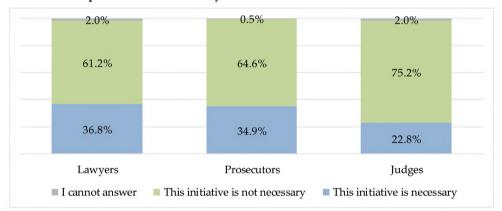
Q6. If the specialization of judges would be implemented in all courts, what solutions would you support?

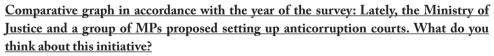


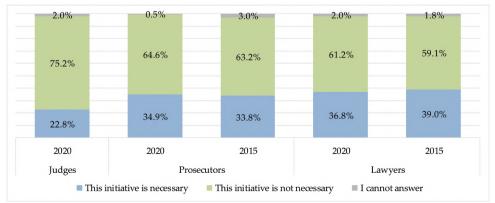
Q7. The judicial map was changed. Do you consider that the map of prosecution offices should be changed in accordance with the judicial map? (prosecutors' answers)



Q8. Lately, the Ministry of Justice and a group of MPs proposed setting up anticorruption courts. What do you think about this initiative?

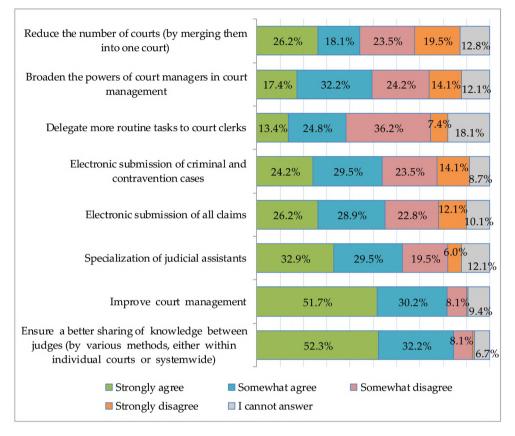






Note: In 2015, judges did not have this question.

Q9. Please, indicate your opinion on whether the following administrative measures can improve the performance of court. *(judges'answers)*



Sun partie	Lawyers	21%		27%		28%		13%	,	10%
Summon all rties via eme	Prosecutors	26%		3	6%		24%		9%	6%
Summon all parties via email	Judges		54%			3	0%		9%	<mark>2</mark> %5
mi kee mi crin misc	Lawyers	20%	3	3%		22%		14%		10%
н	Prosecutors	34%			42%			14%	4	<mark>%</mark> 7%
g the of in in und	Judges		6	1%			26%	,	5%	<mark>2</mark> % 69
In to mea rende resj	Lawyers	23%		379	%		22%	8	%	10%
manner of Introduce Establish a minutes in tougher Establish a criminal and measures for uniform practice misdemeanor rendering parties at appellate courts cases responsable courts	Prosecutors	4	43%			41%			10%	4%
ce r for arties ble	Judges		52%				36%		79	% 5%
Es unifo at a	Lawyers		45%			35%		8%	, <mark>3</mark> %	<i>"</i> 10%
tablish rm pra uppell	Prosecutors		48%			4	12%		29	% <mark>7%</mark>
ı a actice ate	Jud ges			71%				20%		1 <mark>%</mark> 6%
Esta uniforn at the 9 Court	Lawyers		52%			30	%	69	<mark>% 3</mark> %	% 10%
Establish a uniform practice at the Supreme Court of Justice	Prosecutors		53%				36%		39	<mark>%</mark> 69
acti acti stic	Jud ges			72%		_		18%	19	<mark>%</mark> 7'

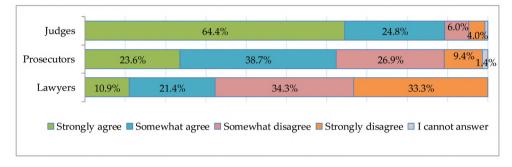
Q10. Please, indicate your opinion whether the following measures aimed at simplifying court procedures can improve the performance of courts.

<u>Comparative graph in accordance with the year of the survey: Please, indicate your opinion whether the following measures to simplify court procedures can improve the performance of courts.</u>

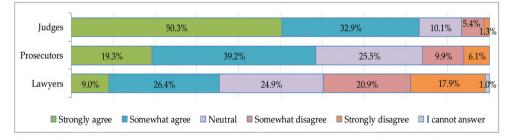
n	Judges	2015			8	3%				11%	% 1%	6%
iforr upre tice		2020			72%				18%	,	1 <mark>%</mark> 7°	%
a un he S f Jus	Prosecut ors	2015		61	%			24	1%	6%	8	%
tablish a uniforr tice at the Supre Court of Justice		2020		53%				36	%		<mark>3%</mark> 6	5%
Establish a uniform practice at the Supreme Court of Justice	Lawyers	2015		(65%				21%	6	%	3%
I		2020		52%				30%		6%	10%	%
te m	Judges	2015			809	%				12%	1 <mark>%</mark> 7	
Establish a uniform practice at appellate courts		2020			71%				20%	, 0	1% 6	5%
sh a ur e at apj courts	Prosecut ors	2015		55%				28%		5%	8%	%
blish ice a co		2020		48%			1	42%				%
Estal	awyers	2015		60	%			23	%	9%	5%	3%
		2020	4	5%			1	35%	8	3% <mark>3</mark> %		
er ring le	Judges	2015			73%				19	%	3%	4%
ough nder nsab		2020		52%				36%			7% 5	5%
Introducing tougher measures for rendering parties responsable	Prosecut ors	2015		54%				32%)	6	% 5	5%
		2020	43	3%				41%		1(0%	4
	awyers	2015	38%				31%		23%			
		2020	23%			7%		22%		8%		
nner tes i es	Judges	2015			72%		1		18%		4% <mark>2</mark> %	
imu ninu nd r cas		2020		61	%				.6%	_	270	6%
Simplifying the manner of keeping the minutes in criminal and misdemeanor cases	rosecut	2015		4%			31	%	10%			7%
fyin, ing t rimi leme		2020	34%				42%		14			7%
mpli keep c misc	awyers	2015	43	3%	-		27%		15%	_	12%	2%
Sil of 1		2020	20%		33%			22%	14		10%	
i via	Judges	2015		53%	_			24%	13%			6%
urties		2020		54%				30%		9%		
ı all pa email	Prosecut ors	2015	31%		24%			22%		7%		6%
Summon all parties via email		2020	26%			36%		24	:%		9%	6%
uur	awyers	2015	31%			29%		14%		24%		2
	ongly ag	2020 ree	21% Somewhat agree	Some	27% ewhat di	sagree	1	28% gly disagre		3% annot	answe)% er

BLOCK II. Legal Amendments to Improve the Administration of Justice

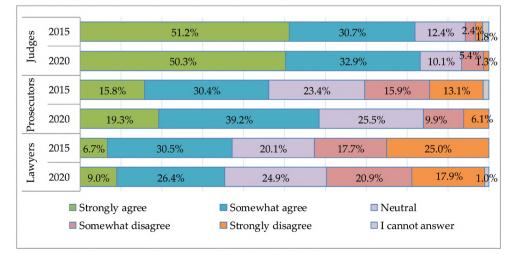
Q11. To what extent do you agree with the statement that, in the Republic of Moldova, law is applied in equal ways to all litigants, regardless of their social or financial status or job title?



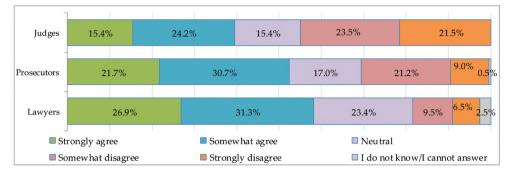
Q12. To what extent do you agree with the statement that, in the present, the quality of justice is better than five years ago?



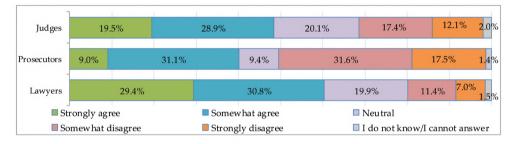
<u>Comparative graph in accordance with the year of survey: How far do you agree with the statement that, in the present, the quality of justice is better than five years ago?</u>



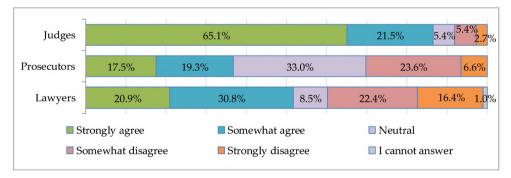
Q13. To what extent do you agree with the statement that the current remuneration for judges is sufficient to ensure their independence and impartiality?



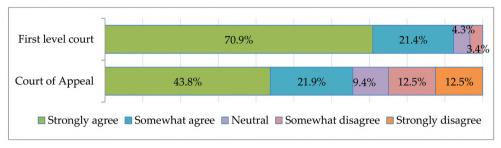
Q14. To what extent do you agree with the statement that the current remuneration for prosecutors is sufficient to ensure their independence and impartiality?



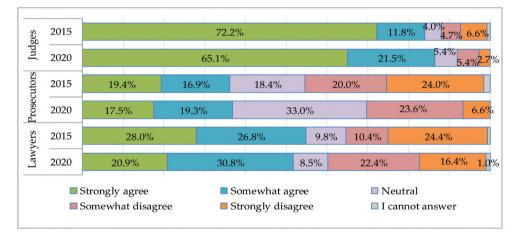
Q15. To what extent do you agree with the statement that the exclusion of the obligation to reason civil judgments was a correct measure?



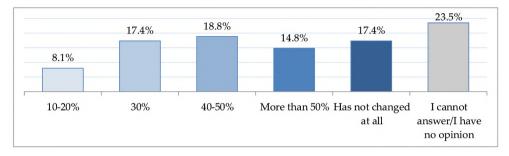
The opinions expressed by judges according to the level of the court they work at: To what extent do you agree with the statement that the exclusion of the obligation to provide reasoned civil judgments was a correct measure?



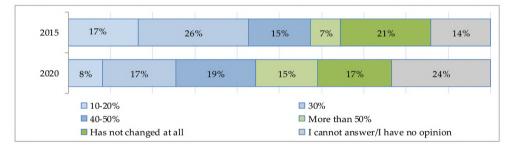
<u>Comparative graph in accordance with the year of the survey: To what extend do you agree with the statement that the exclusion of the obligation to reason civil judgments</u> was a correct measure?



Q16. If you are a court judge, to which extent has your workload decreased after the exclusion of the obligation to reason civil judgments in first instance court? *(judges' answers)*



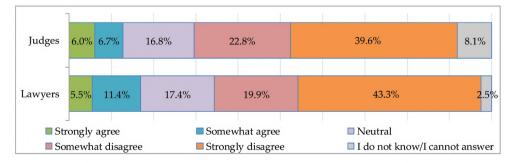
Comparative graph in accordance with the year of the survey: If you are a court judge, to which extent has your workload decreased after the exclusion of the obligation to reason civil judgments in first instance court? (judges' answers)



This amendment vas necessary o decrease th workload of judges from trial courts	Judges			7	5%			16	5% 5	5% ¹ %
This amendment was necessary to decrease the workload of judges from trial courts	Lawyers		37%			35%		11%	8%	9%
The exclusion of the obligation to provide reasoning in judgments should apply to a narrower circle of cases	Judges	18%		22%		30%		20%		9%
The exo of i prov prov judgr should should to a na circle c	Lawyers	17%		21%	2	.4%		26%		12%
Failure to provide reasoning in judgments can negatively impact the uniformization of judicial practice	Judges	9%	17%	2	26%		409	%		9%
Failure to provide reasoning in judgments can negatively impact the uniformization of judicial practice	Lawyers	21%		30	%	22	2%	16%	6	11%
amendment complicated the situation of the parties who did not know the procedure sufficiently well	Judges	<mark>4%</mark> 179	%	35%		34	1 %		11%	
amendment complicated the situation of the parties who did not know the procedure sufficiently well	Lawyers	17%		37%		229	%	13%	0	11%
	Judges	<mark>4%</mark> 9%	19%			58%	5			10%
The absence of the obligation to provide reasoning in judgments increases the risk of corruption	Lawyers	16%		26%		30%		189	%	9%
is Iment ed the bad of from Ilate rts	Judges	<mark>4%</mark> 11%		45%	6		2	9%		11%
This amendment increased the workload of judges from appellate courts	Lawyers	10%	22%		3	39%		20%	6	9%

Q17. To what extent do you agree with the following statements about the exclusion of the obligation to reason civil judgements in first instance court?

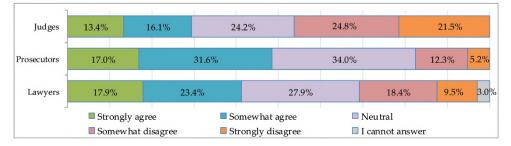
Q18. To what extent do you agree with the statement that the mandatory judicial mediation has streamlined the practice of examining civil cases?



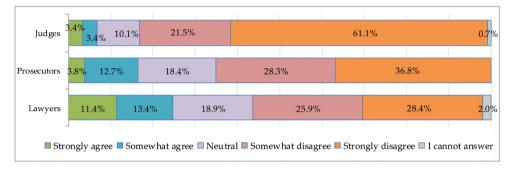
eal and 1 appeal 1 res are ated 1 ely	Lawyers	20%		37%			25	%	8%	10%
The appeal and cassation appeal procedures are regulated vaguely	Judges	7%	26	%		35%		13%		19%
It creates confusions and overcomplicates procedures	Lawyers		25%			42%		16%	7%	10%
It creates confusions and overcomplicate: procedures	Judges	9%		30%		309	%	16%		15%
It limits abuses ommitted by the public administration	Lawyers	10%		29%		309	%	20%	,)	10%
It limits committe put adminis	Judges	2	3%		34	%	19%	5 <mark>7%</mark>	1	7%
lt ensures a examinatio cases	Lawyers	7%		30%		30%		21%		11%
	Judges	2	3%		36%		17%	9%		15%
s a better ance of rights edoms	Lawyers	10%	32	2%		31%	,	189	%	9%
lt ensures a better observance of people's rights and freedoms	Judges	2	24%			38%	14	:% 7%	þ	16%
It lent more predictability to the judicial practice in administrative court	Lawyers	7%	3	0%		35%		209	%	9%
It lent more predictability to the judicial practice in administrative court	Judges	21	l%		34%)	23%	. 8	%	14%

Q19. On 1 April 2019, the Administrative Code came into force. To what extent do you agree with the following statements?

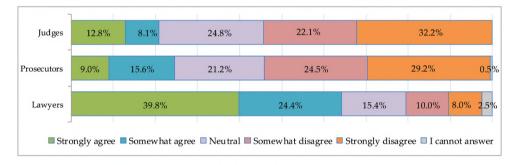
Q20. In 2019, it was proposed to decrease the number of judges at the Supreme Court of Justice (SCJ) and to transform the SCJ into a genuine court of cassation. To what extent do you agree with this proposal?



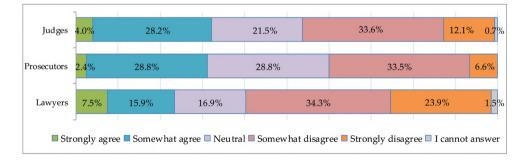
Q21. If it is decided to change the composition of the SCJ, to what extent do you agree with the appointment of other specialists than career judges as SCJ judges?



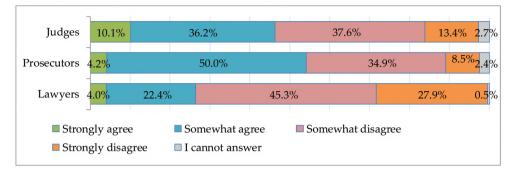
Q22. In 2019, it was proposed to introduce a special independent commission that would carry out the external evaluation of the professionalism and integrity of judges and prosecutors. To what extent do you agree with this proposal?



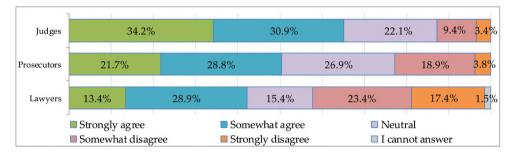
Q23. To what extent do you agree with the statement that the SCJ's practice is uniform?



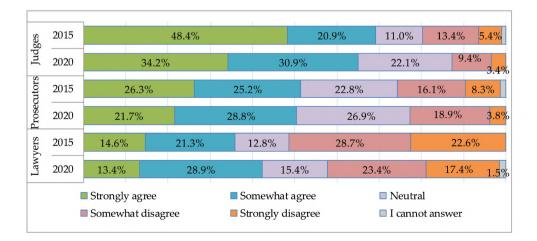
Q24. To what extent do you agree with the statement that, from 2015 through 2020, the SCJ has taken sufficient actions to make court practice uniform?



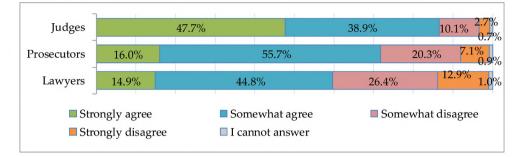
Q25. What is your opinion about the examination of recourses by the SCJ in the absence of parties (written proceedings)?



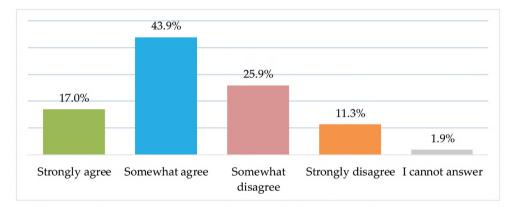
<u>Comparative graph in accordance with the year of the survey: What is your opinion about</u> the examination of recourses by the SCJ in the absence of parties (written proceedings)?



Q26. To what extent do you agree with the statement that the assignment of cases in courts is genuinely randomized and free of manipulation?

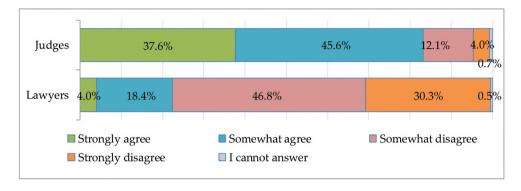


Q27. To what extent do you agree with the statement that the assignment of cases in prosecution offices is unbiased and ensures a comparable workload among prosecutors?

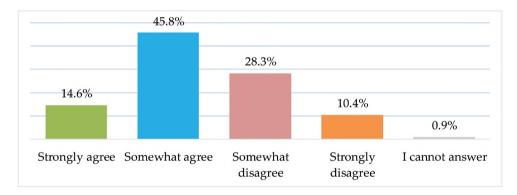


BLOCK III: The Independence and Quality of Justice

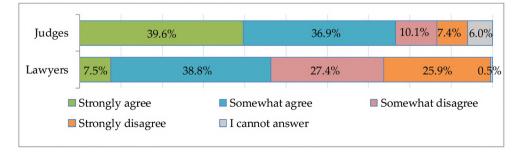
Q28. To what extent do you agree with the statement that, in 2020, judges in the Republic of Moldova are independent?



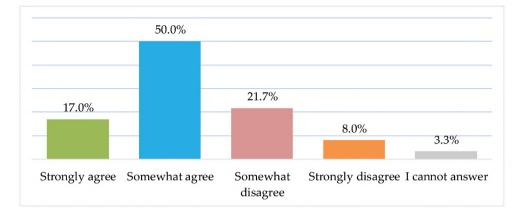
Q29. To what extent do you agree with the statement that, in 2020, prosecutors in the Republic of Moldova are independent? (prosecutors' answers)



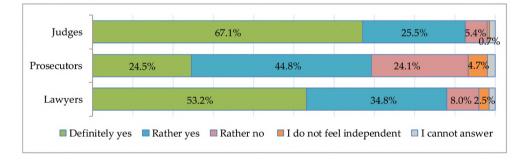
Q30. To what extent do you agree with the statement that, in 2020, judges became more independent than in 2011?



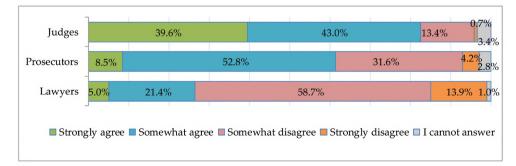
Q31. To what extent do you agree with the statement that, in 2020, prosecutors became more independent than in 2011? (prosecutors' answers)



Q32. Do you personally feel independent in discharging the duties of ... ?



Q33. To what extent do you agree with the statement that decisions passed by judges are fair and free of outside influence?

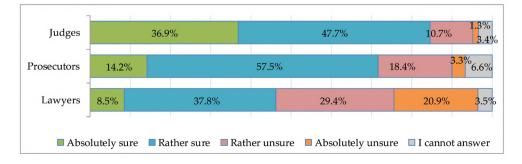


Judges Judges secutors Lawyers Judges secutors Lawyers	199 1 <mark>% 12</mark> 9 10% 13% 18%			29% 42%	14% 46%	29	19% 9%	1	<mark>3%</mark> 8% <mark>%10%</mark> 9% 16%
Judges secutors Lawyers Judges secutors Lawyers	1% 12% 10% 13%	% 6				29		1	.9%
Judges bsecutors Lawyers Judges bsecutors Lawyers	1% 12% 10% 13%	0	33%			29			
Judges osecutors Lawyers	13%	32%	33%		46%			100/ 10	
secutors Lawyers	13%		33%					10%1%	6 12%
Lawyers	-				14%	24	%		19%
,	18%			53%			16%	7%	12%
* 1	107	0		46%	0		19%	<mark>5%</mark>	12%
Judges	5%	29	%	199	%	24%		24	%
secutors	209	%			55%		9	% 5%	11%
Lawyers	2	4%			46%		15%	6	15%
Judges	14% 19%			29%		19%	19%		
secutors	12%		33%	%	22%	6	13%	2	0%
Lawyers	7%		31%		25%	129	%	26%	þ
Judges	14%		19%	14%		29%		24	4%
secutors	2	4%		429	%	12	2%	7%	16%
Lawyers		27%		35%		16%	2	2% 1	19%
Judges		33%			43%			24	4%
secutors	3% ^{3%}		40%			38%			17%
Lawyers	8%	2	5%		35%		11%	2	21%
	Lawyers Judges secutors Lawyers Judges secutors Lawyers Judges secutors	Lawyers 2 Judges 14% secutors 12% Lawyers 7% Judges 14% secutors 2 Lawyers 2 Judges 3%	Lawyers24%Judges14%secutors12%Lawyers7%Judges14%secutors24%Lawyers27%Judges33%secutors3%3%	Lawyers 24% Judges 14% Judges 12% Secutors 12% Judges 7% Judges 14% Judges 24% Judges 24% Judges 24% Judges 24% Secutors 27% Judges 33% secutors 3% ³ %	Lawyers 24% Judges 14% 19% secutors 12% 33% Lawyers 7% 31% Judges 14% 19% Judges 14% 19% Judges 24% 42° Lawyers 27% 35% Judges 33% 40%	Lawyers 24% 46% Judges 14% 19% 29% secutors 12% 33% 22% Lawyers 7% 31% 25% Judges 14% 19% 14% secutors 24% 42% Lawyers 27% 35% Judges 33% 43% secutors 3% ³ % 40%	Lawyers 24% 46% Judges 14% 19% 29% secutors 12% 33% 22% Lawyers 7% 31% 25% 12% Judges 14% 19% 14% 29% Judges 14% 19% 14% 29% Secutors 24% 42% 12 Judges 24% 42% 12 Secutors 27% 35% 16% Judges 33% 40% 38%	Lawyers 24% 46% 15% Judges 14% 19% 29% 19% secutors 12% 33% 22% 13% Lawyers 7% 31% 25% 12% Judges 14% 19% 14% 29% Judges 14% 19% 14% 29% Judges 24% 42% 12% Secutors 24% 42% 12% Judges 33% 43% 16% Judges 33% 40% 38%	Lawyers 24% 46% 15% Judges 14% 19% 29% 19% 1 secutors 12% 33% 22% 13% 2 Lawyers 7% 31% 25% 12% 26% Judges 14% 19% 14% 29% 24% Judges 14% 19% 14% 29% 24% Judges 24% 42% 12% 7% Lawyers 27% 35% 16% 2% 1 Judges 33% 43% 24 24%

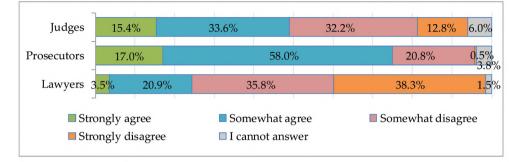
Q33.1. If your answer to the previous question was *"Somewhat disagree"* or *"Strongly disagree"*, please, clarify whether the following sources influence judges' decisions:

Note: This graph shows the options of the judges, prosecutors, and lawyers who do not agree that decisions adopted by judges are fair and free of outside influence

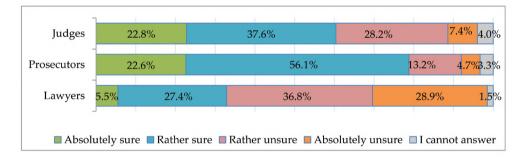
Q34. To what extent are you sure that, should you or someone of your relatives get in court, judges will pass a lawful judgment?



Q35. To what extent do you agree with the statement that prosecutors' decisions are fair and free of outside influence?



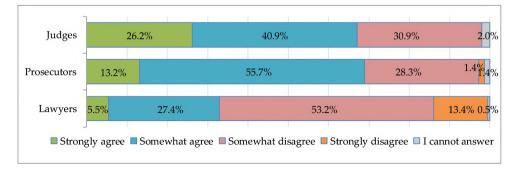
Q36. How sure are you that, should you or someone of your relatives face legal charges, prosecutors will pass a lawful decision?



v e in used ans'	Judges	54	4%	26%	<mark>7%3%</mark> 10
The low confidence in justice is caused by politicians' attacks on justice	Prosecutors	37%	3	37%	11% <mark>4%</mark> 109
	Lawyers	24%	35%	23%	<mark>3</mark> % 15%
the first of the f	Judges	34%	38	% 1 <mark>1</mark> %	<mark>% 7%</mark> 11%
justice is connected to confidence in the other two branches of power (the legislative and the executive ones), which have compromised themselves during this period	Prosecutors	29%	44%	6 1	.3% <mark>7%</mark> 7
ji confic bra pra pra pra pra pra pra pra pra the the the du du	Lawyers	26%	42%	14%	5 <mark>4%</mark> 13%
v te in stified the astice es' es' since since	Judges	4% 13%	37%	30%	15%
The low confidence in ustice is justified because the quality of justice administration and judges' independence have not increased since 2011	Prosecutors	11% 299	%	34%	<mark>11%</mark> 15%
J con be duali adm adm inde h incre	Lawyers	29%	28%	23%	<mark>5%</mark> 149
v ice lects	Judges	<mark>7%</mark> 19%	35%	25%	15%
The low confidence mostly reflects the true situation	Prosecutors	12% 30%	3	4%	<mark>10%</mark> 14%
T T CO T T T T T T T T T T T T T T T T T	Lawyers	28%	43%	12%	<mark>% 1</mark> %15%
s take under ce of s or erful als. sions the of the tem	Judges	18%	32%	27%	<mark>9%</mark> 13%
Some judges take decisions under the influence of politicians or other powerful individuals. These decisions influence the perception of the entire system	Prosecutors	34%		34% 20%	
me ecis pol hes rinfl infl infl enti	Lawyers	37%		43%	9%_10 ⁹

Q37. Public confidence in justice in 2020 remains at the same level as in 2011, when the justice reform started. How do you explain this situation?

Q38. To what extent do you agree with the statement that the Moldovan judiciary respects the European Convention on Human Rights?



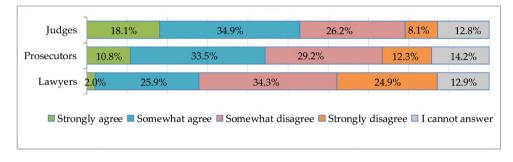
on of	ds ss	changes of law, which are bevond	S of	Judges	26	%		39%			20%	7%	9%
The application of ECHR	standards involves	changes of w, which ar bevond	judges' powers	Prosecutors	14%		37%			37%		6%	<mark>6%</mark>
appl E	sta in	cha law, b	ji D	Lawyers	22%	6	23%		3	1%	12%	, 1	12%
		s do	ds ngly	Judges	13%		44%			24%	7%	6 1	.3%
		Lawyers do not invoke ECHR	standards convincingly	Prosecutors	16%		35%	35%		38%		5%	<mark>%</mark> 6%
		Law not E	sta conv	Lawyers	8% 23% 3		37%	37%		16%		16%	
on of R	ds	e, ure	o e	Judges	20%	20% 30%			28%		1	5%	7%
The application of ECHR	standards entails	changes of practice, which are	hard to achieve	Prosecutors	19%	19% 49%			21%		<mark>5%</mark> 6%		
appl E		cha pr wł	ha	Lawyers	19%		26%		28	%	16%		10%
	ards zh to	ed in ion like	blic ova	Judges	20%		28%		22	%	17%		13%
	The standards are too high to	e observed i a transition country like	the Republic of Moldova	Prosecutors	18%		35%			29%		18%	6 2%
			the l of N	Lawyers	16%		25%	2	1%		25%		12%
			HR ds	Judges	9%		39%		24%	0	17%	1	11%
		Prosecutors are not fully familiarized	with ECHR standards	Prosecutors	11%	11% 40%		33		33%	% 1		<mark>6 5</mark> %
		Pro are fam	with	Lawyers	25	%		37%		18%	6%	<mark>6</mark>	13%
ing	here ance	to HR	s in	Judges	13%		28%		30%		17%	1	11%
Considering	our past, there is a reluctance	in the judicial system to apply ECHR	standards in full	Prosecutors	21%	,	38%				29% <mark>6%</mark> 6		6%
Con	our p is a r	in th sys appl	stan	Lawyers	21%)		43%		16%	8	%	11%
		are ly zed	HR ds	Judges	<mark>4%</mark>	32	7%		30%		22%	6	7%
		Judges are not fully familiarized	with ECHR standards	Prosecutors	14%		38%			29%		14%	5%
		Juc nc fam	with	Lawyers	18%		39%			29%		7%	8%
ear	ors	sin s	al ngs	Judges	7% 9%		26%			46%			13%
Judges fear	osecuto when	applying ECHR andards i	criminal proceedings	Prosecutors	2%8%	30	%			52%			8%
Jud	Judges fear prosecutors when applying ECHR standards in		cr	Lawyers		33%		34	1%		22%	3%	% 9%

Q38.1. Why do you think that the Moldovan judiciary does not respect the European Convention on Human Rights?

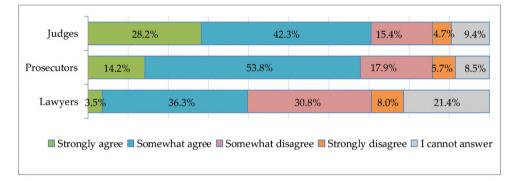
Note: This graph shows the options of the judges, prosecutors, and lawyers who do not agree that the Moldovan judiciary respects the European Convention on Human Rights

BLOCK IV: The Self-administration of the judiciary

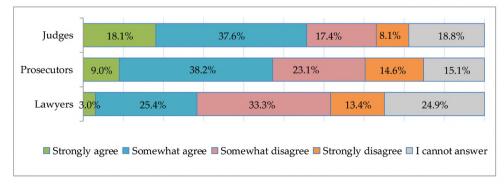
Q39. To what extent do you agree with the statement that the <u>system of admission</u> to the National Institute of Justice is merit-based, granting entry to the best candidates?



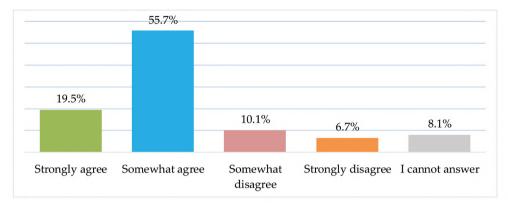
Q40. To what extent do you agree with the statement that the <u>initial training</u> at the National Institute of Justice meets the real needs of future judges and prosecutors?



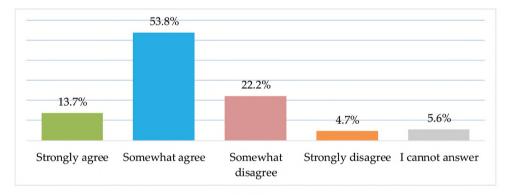
Q41. To what extent do you agree with the statement that the <u>grades offered at the</u> <u>graduation/qualification examination</u> at the National Institute of Justice are based on merits?



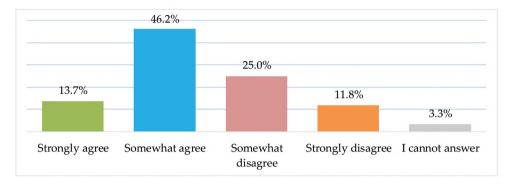
Q42. To what extent do you agree with the statement that the <u>in-service training</u> at the National Institute of Justice meets the real needs of judges? *(judges' answers)*



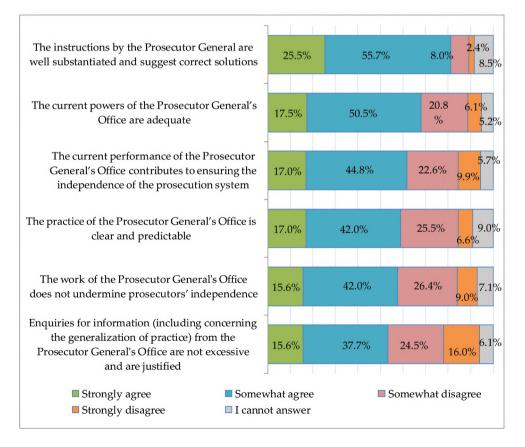
Q43. To what extent do you agree with the statement that the <u>in-service training</u> at the National Institute of Justice meets the real needs of prosecutors? (prosecutors' answers)



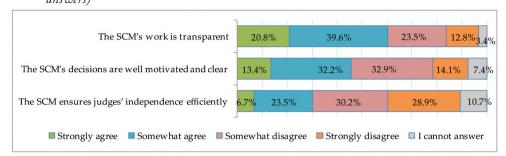
Q44. After adoption of the Law on the Prosecution Service, the powers of the Prosecutor General's Office changed. To what extent do you agree with the statement that the work of the Prosecutor General's Office has improved? (prosecutors' answers)



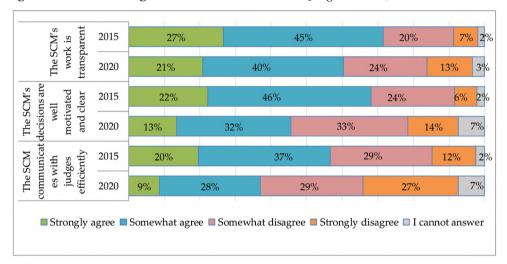
Q45. To what extent do you agree with the following statements about the quality of the work of the Prosecutor General's Office? *(prosecutors' answers)*



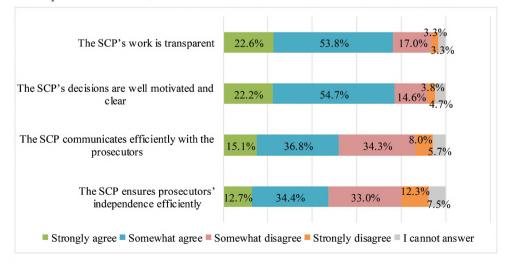
Q46. To what extent do you agree with the following statements about the SCM? (judges' answers)

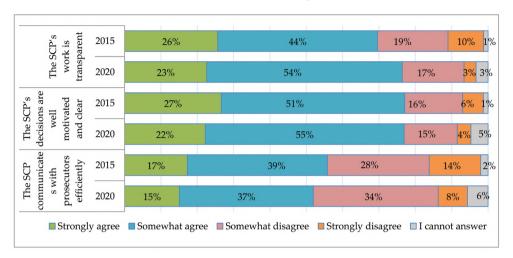


<u>Comparative graph in accordance with the year of the survey: To what extent do you</u> <u>agree with the following statements about the SCM?</u> *(judges' answers)*



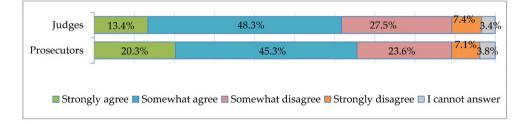
Q47. To what extent do you agree with the following statements about the SCP? (prosecutors' answers)

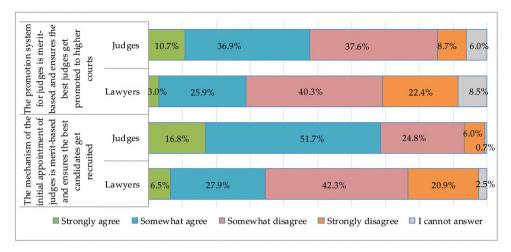




<u>Comparative graph in accordance with the year of the survey: To what extent do you agree with the following statements about the SCP? (prosecutors' answers)</u>

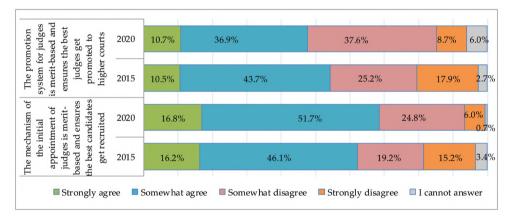
Q48. To what extent do you agree with the statement that the organization of general assemblies is transparent and efficient and that they address important topics for judges/prosecutors? (judges' answers refer to the General Assembly of Judges, and prosecutors' answers, to the General Assembly of Prosecutors)



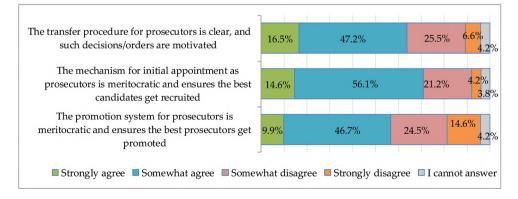


Q49. To what extent do you agree with the following statements?

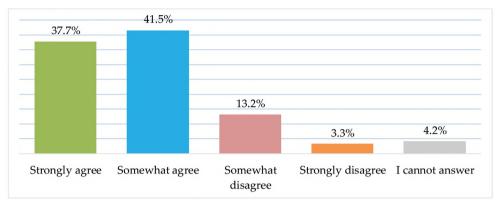
Comparative graph in accordance with the year of the survey:



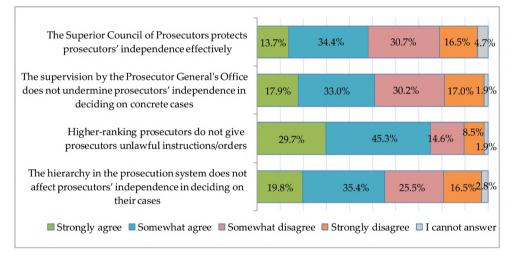
Q50. To what extent do you agree with the following statements? (prosecutors' answers)



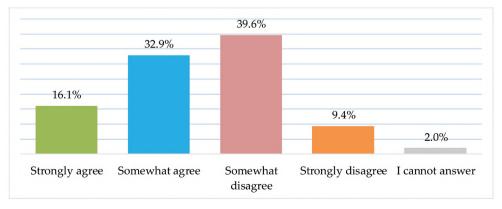
Q51. In July 2020, the law was amended to offer the Prosecutor General the right to transfer prosecutors. To what extent do you agree with this change? (prosecutors' answers)



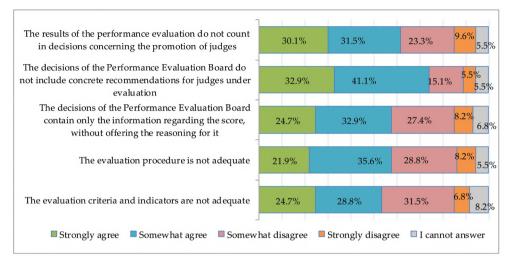
Q52. To what extent do you agree with the following statements? (prosecutors' answers)



Q53. To what extent do you agree with the statement that the judges' performance system helps judges to improve their performance? (*judges' answers*)

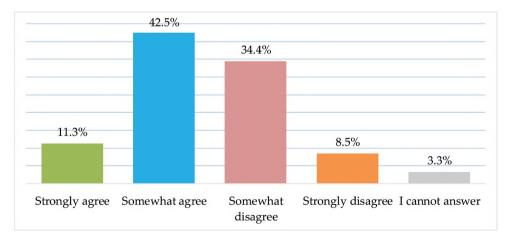


Q53.1. Why do you think that the judges' performance evaluation system does not help judges to improve their performance? *(judges'answers)*

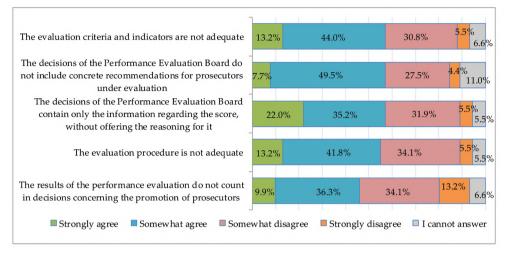


Note: This graph shows the options of the judges who do not agree that the judges' performance evaluation system helps judges to improve their performance.

Q54. To what extent do you agree with the statement that the prosecutors' performance evaluation system helps prosecutors to improve their performance? (prosecutors' answers)

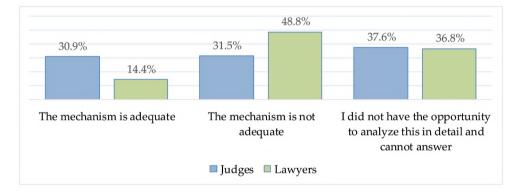


Q54.1. Why do you think that the prosecutors' performance evaluation system does not help prosecutors to improve their performance? (prosecutors' answers)



Note: This graph shows the options of the prosecutors who do not agree that the prosecutors' performance evaluation system helps prosecutors to improve their performance

Q55. What do you think about the disciplinary liability mechanism for judges?

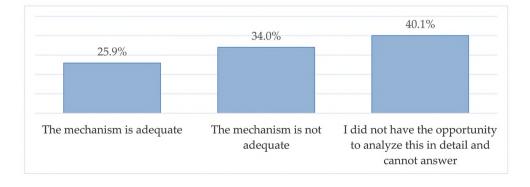


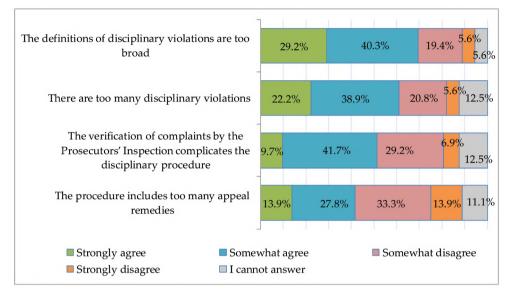
Q55.1. Please, indicate whether you agree or disagree with the following statements about the causes why the disciplinary liability mechanism for judges is not adequate.

The Judicial Inspection does not examine cases in sufficient detail and detail and does not have an active role in the at the at the Disciplinary	Judges	17.0%	29.8%	31.9%	<mark>12.8%</mark> 8.5%
	Lawyers	42	2.9%	36.7%	6.1% 8.2%
The participation of the complainant in the examination at the Disciplinary Board and the SCM is	Judges Judges Lawyers	23.4%	21.3%	40.4%	<mark>8.5%</mark> 6.4%
	dd Lawyers	17.3%	19.4%	41.8%	<mark>10.2%</mark> 11.2%
The definitions of There are too disciplinary violations are disciplinary violations are disciplinary	Judges Judges Lawyers	17.0%	34.0%	34.0	<mark>% 2.</mark> 1% _{12.8} 9
There ne discip	Lawyers	17.3%	34.7%	20.4%	11.2% 16.3%
The definitions of disciplinary violations are	Judges Judges Lawyers	21.3%	29.8%	27.7%	<mark>8.5%</mark> 12.8%
The definitions o disciplinary violations ar	of Lawyers	22.4%	39.8%	23.	<mark>5% 0.</mark> 0% 14.3%
The procedure includes too many appeal	ទី Judges Judges ដី Lawyers	12.8%	23.4% 29.	8%	23.4% 10.6%
Tt proce includ many é	Lawyers	23.5%	40.	.8% 2	24.5% 4.1% 7.19
le sibility ase icates le finary	Judges	4.3% 17.0°	<mark>%</mark> 42.6%	b 2	27.7% 8.5%
The admissibility phase complicates the disciplinary	Judges Judges Lawyers	27.6%		41.8% 1	2.2% ^{5.1} %13.3%
Strongly agree Somewhat ag	ree 🔳 Somewh	at disagre	e 📕 Strongly	/ disagree 🔳 I	cannot answer

Note: This graph shows the options of the lawyers and judges who mentioned that the disciplinary liability mechanism for judges is not adequate.

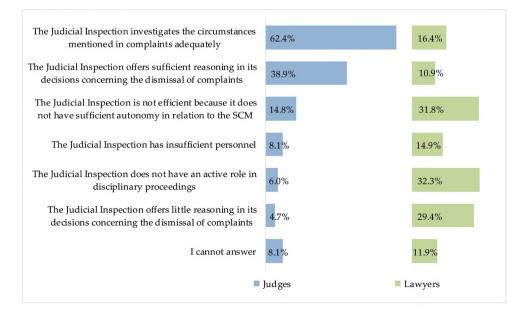
Q56. What do you think about the disciplinary liability mechanism for prosecutors? *(prosecutors' answers)*

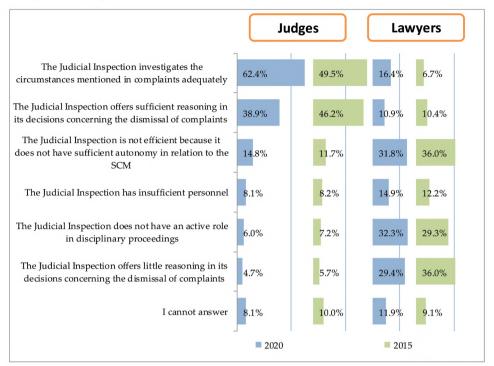




Note: This graph shows the options of the prosecutors who wrote that the disciplinary liability mechanism for prosecutors is not adequate

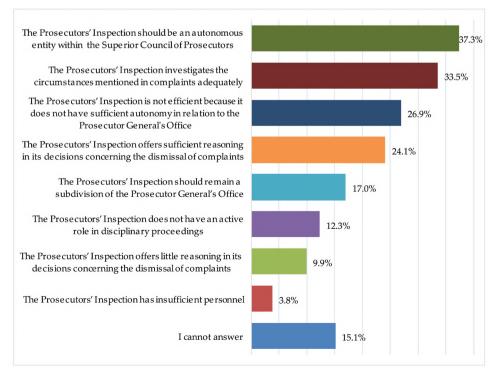
Q57. What do you think about the work of the Judicial Inspection in disciplinary proceedings?



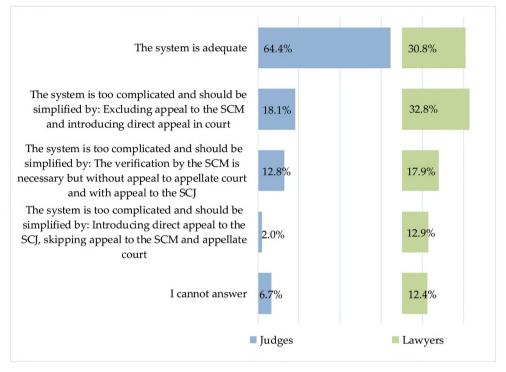


Comparative graph in accordance with the year of the survey:

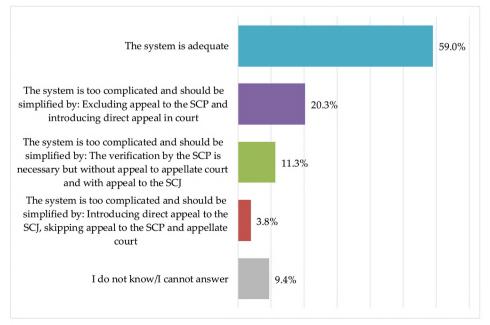
Q58. What do you think about the work of the Prosecutors' Inspection in disciplinary proceedings? (prosecutors' answers)



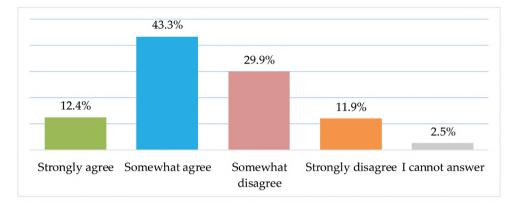
Q59. Decisions of the Disciplinary Board of Judges can be appealed at the SCM, the Chișinău Court of Appeal, and then the SCJ. What do you think about the current appeals system for disciplinary proceedings?



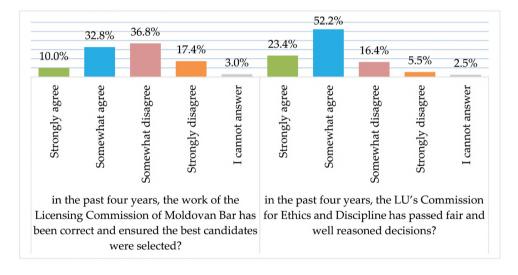
Q60. Decisions of the prosecutors' Discipline and Ethics Board can be appealed at the SCP, the Chişinău Court of Appeal, and then the SCJ. What do you think about the current appeals system for disciplinary proceedings? (prosecutors' answer)

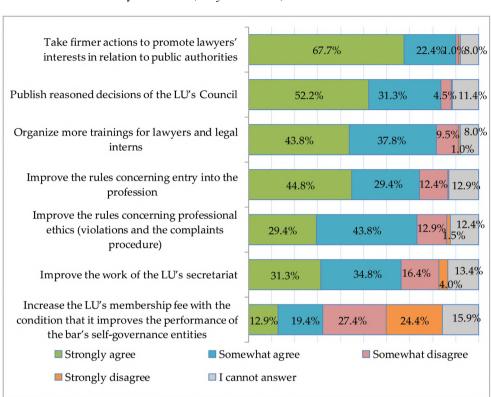


Q61. To what extent do you agree with the statement that, in the past four years, the work of the Council of the Lawyers Union has been transparent? (*lawyers' answers*)



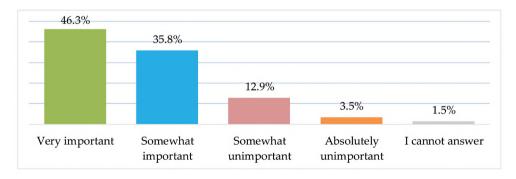
Q62. To what extent do you agree with the following statements? (lawyers' answers)



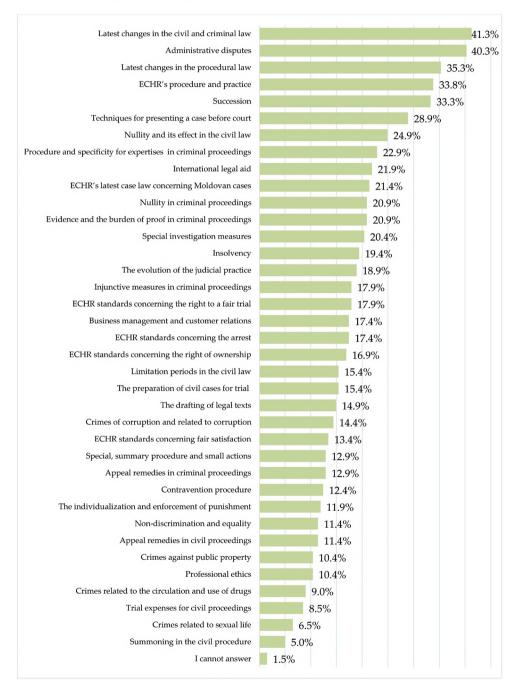


Q63. Please, indicate your opinion whether the following measures can improve the work of the Lawyers Union. (lawyers' answers)

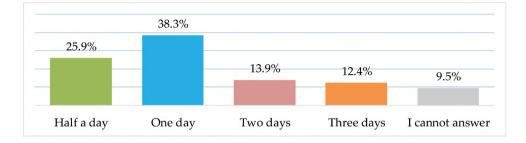
Q64. How important is the training organized by the Lawyers Union for you? (lawyers' answers)



Q65. In what areas would you like to receive the training organized by the Lawyers Union with priority? (lawyers' answers)



Q66. How long should a regular training session organized by the Lawyers Union be? (*lawyers' answers*)



BLOCK V: Gender Equality

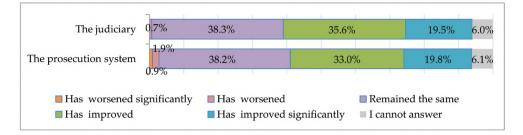
Q67. Do you think that the judiciary needs more, the same number, or fewer people from the following groups?

	Young people	17	%		46	%	11%		26%
S	Men	7%			65	%	1	%	26%
Judges	Women	3%			64%		2%	3	31%
Jc	People with disabilities	3%		39%		14%		44%	
	Representatives of national and ethnic minorities	7%		39%		9%	4	6%	
	Young people		28%			45%	4	%	23%
Prosecutors	Men		26%			53%		1%	20%
ecu	Women	7%			56%		13%		24%
ros	People with disabilities	7%		35%		10%	4	3%	
-	Representatives of national and ethnic minorities	8%		43	%	12%		38%	0
	Young people		31%)		51%		2	% 16%
STS	Men	10%			73%	,)		2	% 169
Lawyers	Women	12%	ó			73%			169
La	People with disabilities	140	6			53%	10%	2	4%
	Representatives of national and ethnic minorities	12%	0		59	9%	12	2%	18%
	More The same number			Fe	wer		DK/N	JA	

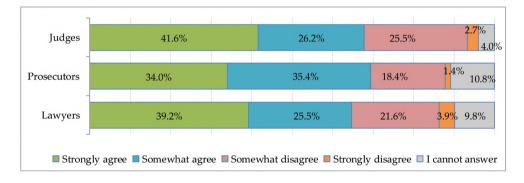
Q68. How would you appraise the level of gender equality (equal opportunities for both women and men) in ...?

The judiciary	4.0% 2.7% ¹	4.1% 7.4%		66.4%	5.4%
The prosecution system	4.7% 5.2%	17.9%	16.0%	47.6	% 8.5%
The bar	2.0% 7.8%	15.7%	15.7%	39.2%	19.6%
Little equalit	y 🗖 2	2 3	4	Full equality	I cannot answer

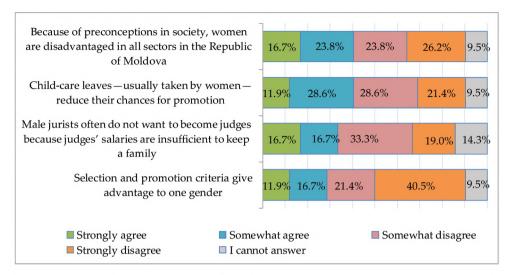
Q69. In your opinion, how has gender equality changed in ... of the Republic of Moldova in the past five years?



Q70. To what extent do you agree with the statement that the system for training, recruiting, and promoting ... ensures gender equality?

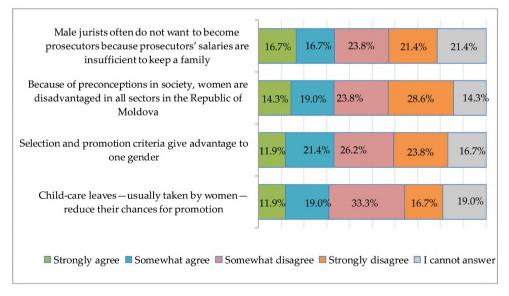


Q70.1. Why do you think that the system for training, recruiting, and promoting judges does NOT ensure gender equality in the judiciary? *(judges'answers)*



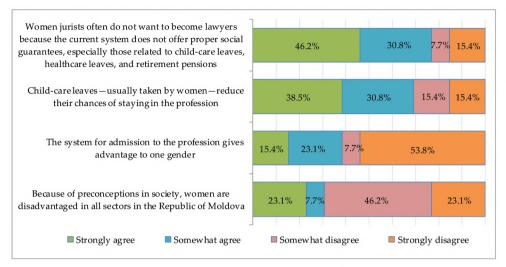
Note: This graph shows the options of the judges who wrote that the system for training, recruiting, and promoting judges does not ensure gender equality in the judiciary.

Q71. Why do you think that the system for training, recruiting, and promoting prosecutors does NOT ensure gender equality in the prosecution system? (prosecutors'answers)



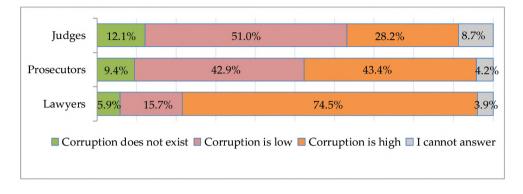
Note: This graph shows the options of the prosecutors who wrote that the system for training, recruiting, and promoting prosecutors does not ensure gender equality in the prosecution system.

Q72. Why do you think that the system for entering the profession and organizing the practice of lawyers does NOT ensure gender equality in the bar? *(lawyers'answers)*



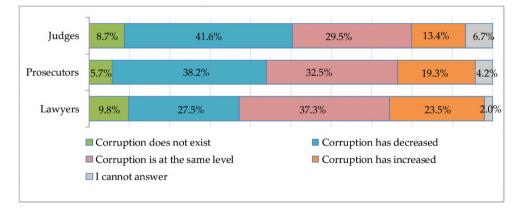
Note: This graph shows the options of the prosecutors who wrote that the system for entering the profession and organizing the practice of lawyers does not ensure gender equality in the bar.

BLOCK VI. The Perception of Corruption in the Justice Sector

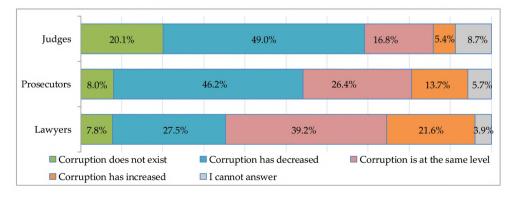


Q73. What is your perception about the level of corruption in the country?

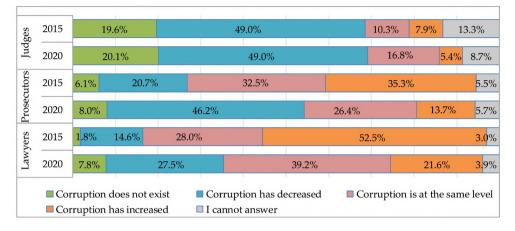
Q74. What is your opinion about the evolution of corruption in the country since 2011?








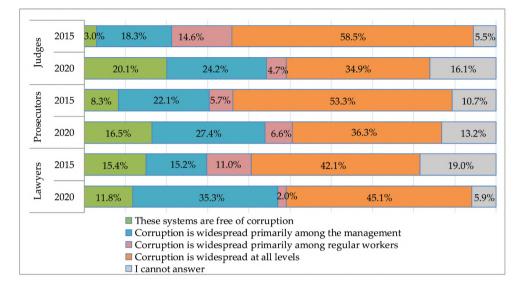
Comparative graph in accordance with the year of the survey: What is your opinion about the evolution of corruption in the justice sector since 2011?



Q76. What is your perception about the level of corruption in the justice sector (the judiciary, the prosecution system, the bar, the police)?



Comparative graph in accordance with the year of the survey: What is your perception about the level of corruption in the justice sector (the judiciary, the prosecution system, the bar, the police)?



Q77. To what extent do you consider the corruption is widespread in the following institutions?

	The police	12.1%		34.9	%		28.2%)	10.7%	14	1.1%
Judges	The judiciary	<mark>1</mark> .3%	20.1%		44	4.3%		2	0.1%	14	1.1%
Jud	The prosecution system	11.4%		34.2	%		28.9%		11.4%	14	1.1%
	The bar	6.0%	28	3.9%		33.	6%		15.4%	16	.1%
rs	The police	14.29	%		47.2%	, D		21.7	%	7.5%	9.4%
Prosecutors	The judiciary	15.6	%	29.	7%		36.8%	6	8	.5%	9.4
ose	The prosecution system	<mark>3.</mark> 3%	24.5%	6		47.6%	0		14.2	%	10.4%
Pr	The bar	17.9	9%	34.	4%		29	0.2%		8.0%	,10.4%
	The police		35.3	3%		5	51.0%		2.0)%	11.8%
Lawyers	The judiciary		29.4%			47	.1%		13.7	7% 2 <mark>.</mark>	<mark>0%7.8</mark>
aw	The prosecution system		31.4%	6			37.3%	1	7.6%		13.7%
Ι	The bar	9.8%	21	1.6%		41.2	2%		13.7%	13	3.7%
	Very high High	Le Le	ow	Abse	nt 🗖	I cann	ot answ	er			

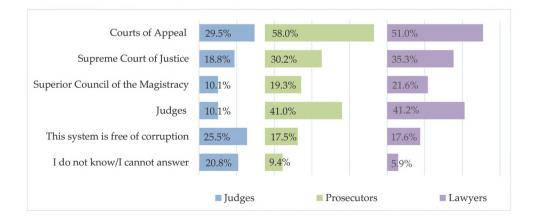
	The police	2020	12%		35	%		28%	, D	1	.1%	14%
	4T Pod	2015	2	23%		3	5%	1	2%	7%	22	%
	The liciary	2020	<mark>1%</mark> 2	20%			44%			20%		14%
ges	The judiciary	2015	<mark>3%</mark> 1	6%		43	3%		17	%	22	:%
Judges	The prosecut ion system	2020	11%		349	6		29%		1	1%	14%
	Th pros io syst	2015	2	2%		30%		19%		7%	23	%
	bar	2020	6%	29	9%		3	4%		15%		16%
	The bar	2015	20)%		32%		18%	,	8%	23	%
	ice le	2020	14%			47%	0		2	22%	8%	9%
	The police	2015		36%	, D			37%		11	% 6%	11%
ŝ	The liciary	2020	16%	6	30)%		37	7%		9%	9%
utor	cutors The judiciary	2015		28%			38%			16%	7%	11%
Prosecutors		2020	<mark>3%</mark>	25%			48	%			14%	10%
Pı	The prosecut ion system	2015	7%	2	.8%			41%			11%	13%
	bar	2020	18	%		34%		2	29%		8%	10%
	The bar	2015		29%			35%			18%	6%	13%
	ice e	2020		35%	5			51%)		<mark>2</mark> %	0% 12%
	The police	2015		4	2%			39%	6		10%	<mark>1</mark> % 8
	le iary	2020		29%			4	47%		1	4%	<mark>2</mark> % 8%
yers	The judiciary	2015		4	3%			34%]	2%	1% 109
Lawyers		2020		31%			37%			18%		14%
. –	The prosecut ion system	2015		4	14%			37	%		9%	l% 10
	bar	2020	10%		22%		43	1%		14	4%	14%
	The bar	2015	11%		27%			41%			9%	12%
			Very	y high	Hig	gh 🗖	Low	Abser	nt	🗖 I cai	nnot an	swer

Comparative graph in accordance with the year of the survey: To what extent do you consider the corruption is widespread in the following institutions?

vinc vin	Judges	11%		27%		15%		26%		2	22%
Corruption is a tradition in society	Prosecutors	17	%		34%		13%	6	17%		19%
	Lawyers	17	%		34%		13%	6 17%		19%	
Corruption is an inevitable part of the justice system	Judges	8%	8% 17%		24%	D		29%		2	2%
Corruption is an inevitable part of the justice system	Prosecutors	8%		34%		17	7%	23	%		19%
Corr an ir paı j	Lawyers		37%	6			33%		18	%	<mark>2</mark> %10%
pt 11als neld	Judges		24%			40%		119	% 9%	6	17%
Corrupt individuals are not held accountable	Prosecutors		25%			44%			6% 9	%	16%
	Lawyers			6	1%			2	2%	4%	<mark>6%</mark> 8%
ent nal on	Judges		24%			46%			7%	9%	14%
in the recruitment and professional system	Prosecutors		24%			43%		1	1%	9%	13%
i recr prof prof sy	Lawyers		33%			28%			31%		8%
ency g nent/ nce s	Judges	2	.1%		40%			12%	10%	5	17%
transparency among management/ self- governance bodies	Prosecutors	18	%		46	5%		149	% <mark>8%</mark>	0	16%
tran a man gov b	Lawyers		31%				53	%		2%	%12%
aries	Judges			53%				24%	1%	8%	13%
5mall salaries	Prosecutors			59	%			2	6%	2%	4% 89
Smal	Lawyers			579	%			18%	6%	8%	12%
Very importar	it 🗖 Important	No [®]	t import	ant 📕	Not a o	cause o	f corru	ption	I can	not ar	nswer

Q78. In your opinion, how important are the following causes in the spreading of corruption in the justice sector?

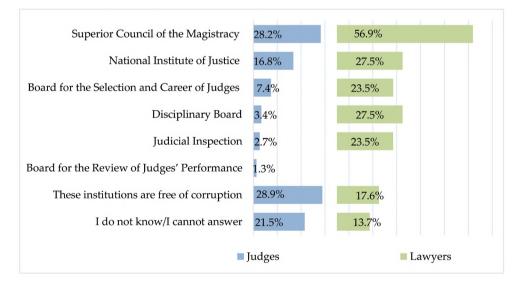
Q79. In your opinion, where is the highest level of corruption in the judiciary?

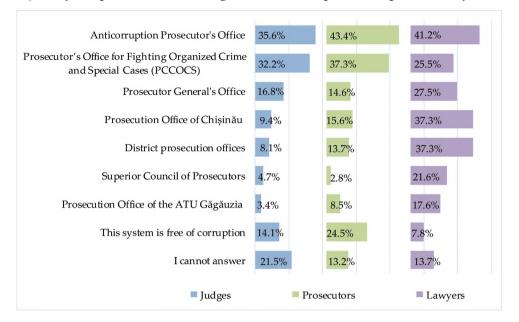


Comparative graph in accordance with the year of the survey: In your opinion, where is the highest level of corruption in the judiciary?



Q80. In your opinion, where is the highest level of corruption in the judiciary's selfadministration bodies and training entities?



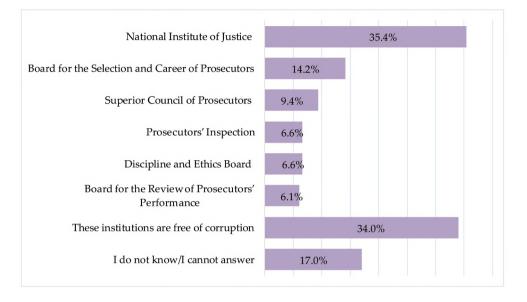


Q81. In your opinion, where is the highest level of corruption in the prosecution system?

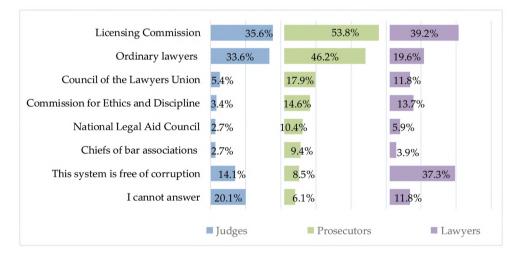
<u>Comparative graph in accordance with the year of the survey: In your opinion, where is</u> the highest level of corruption in the prosecution system?

	Juc	lges	Prose	cutors	Lawyers		
Anticorruption Prosecutor's Office	36%	32%	43%	48%	41%	48%	
Prosecutor's Office for Fighting Organized Crime and Special Cases (PCCOCS)	32%		37%		26%		
Prosecutor General's Office	17%	29%	15%	21%	28%	45%	
Prosecution Office of Chișinău	9%	15%	16%	24%	37%	25%	
District prosecution offices	8%	22%	14%	19%	37%	37%	
Military Prosecutor's Office		3%		3%	0%	7%	
Superior Council of Prosecutors	5%	8%	3%	7%	22%	12%	
Prosecution Office of the ATU Găgăuzia	3%	3%	9%	6%	18%	7%	
This system is free of corruption	14%	12%	25%	13%	8%	2%	
I cannot answer	22%	30%	13%	14%	14%	6%	
	-	2020	20	15			

Q82. In your opinion, where is the highest level of corruption in the prosecution system's of self-administration and training entities? *(prosecutors' answers)*

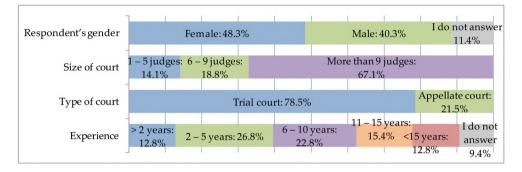


Q83. In your opinion, where in the bar is corruption highest?



Respondents' profiles

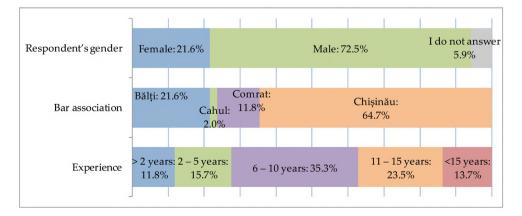
Judges



Prosecutors

-								
Respondent's gender	Ferr	ale:33.5%		М	lale: 64	.2%		ot answe 2.4%
Size of prosecution office P	1 – 5 prosecu <mark>tor</mark> 9.0%	s: 6 – 9 pros			More t secuto	han 9 rs: 65.1%		
- Type of prosecution office		Sector	::60.8%	Chişin ATUG:	7.5%	ecialized	P. CA: 5.2% 1:	PGO: 14.6%
Experience	> 2 years: 7.1%	2 – 5 years: 20.8%	6 – 10 ye 21.79	11 – 15 y 17.9'		11.8% <15 year 26.9%	's:	I do not answer 5.7%

Lawyers



airness Principii icel ransparency Egalitate Accountability Principles Febitate Teadon

Legal Resources Center from Moldova (LRCM) is a nonprofit organization that contributes to strengthening democracy and the rule of law in the Republic of Moldova with emphasis on justice and human rights. Our work includes research and advocacy. We are independent and politically non-affiliated.

Legal Resources Centre from Moldova

- A. Șciusev street, 33, MD-2001 Chisinau, Republica Moldova
- (+37322843601
- ₿ +37322843602
- contact@crjm.org
- www.crjm.org
- F CRJM.org
- Section CRJMoldova
- 🙎 CRJM

